

# **Connector Datasheet**

# PT062500XXB1

Pitch 2.00mm pin header dual row R/A SH

Prepared: Hyde		Approved: ADAM		
Checked: FEIDI		Customer:		
Version	Changed Reason		Changed by	Date
01	Original version		Hyde	20191015

Address (India): H-601, Officer City2, Rajnagar Extension, Ghaziabad

Address (TW): 2F., NO 3, Gongye 4th RD., Hukou Shiang Hsinchu County 303-51, Taiwan



### TECHNICAL INFORMATION

### **MATERIALS**

- Housing: Thermoplastic High Temperature, UL 94V-0.
- Contact: Copper Alloy, Reference Drawing Description.
- Gold flash plated overall

### **ELECTRICAL PERFORMANCE**

- Current Rating: 2A Max. / Pin
- Voltage Rating: 30V DC Max.

# MECHANICAL PERFORMANCE

- Mating force: 220g Max. / Pin
- Unmating force: 20g Min. / Pin
- Contact Retention Force: Male: 300gf / pin Min.
- Durability: 100 cycles

### **PACKING**

Box



### PSGTeK Electronic Pvt. Ltd

### **TEST REQUIREMENTS AND PROCEDURES SUMMARY**

	13 AND PROCEDURES SO		
Test Description	Requirement	PROCEDURED	
Examination of product	Meets requirements of product drawing and Specification.	Visual inspection No physical damage	
Electrical			
Contact Resistance	40mΩ Max. After Test 60mΩ Max.	EIA-364-23C	
Insulation Resistance	1000MΩ Min. at 500V DC / 2min.	EIA-364-21-E	
Dielectric Withstanding Voltage	No breakdown at 500V RMS	EIA-364-20-E	
MECHANICAL	,		
Durability	100 Cycles	EIA-364-09C	
Mating Force	220gf Max. /Pin	Speed 25±3mm/minute	
Un-Mating Force	20gf Max. /Pin	Speed 25±3mm/minute	
Contact Retention Force	300gf Min./Pin	EIA-364-29C	
ENVIRONMENTAL			
Humidity	Meets requirements of product drawing and electrical specification.	EIA-364-31C method II Condition A	
Salt spray	Meets requirements of product drawing and electrical specification.	Temperature: 35°C ± 2°C Density of salt water: 5 ± 1% Period: 4hours	
Low Temperature	Meets requirements of product drawing and electrical specification	The connector housing shall be store at temperature of -25 ± 3°C for 48hours	
Dry heat	Meets requirements of product drawing and electrical specification	The connector housing shall be store at temperature of 85 ± 2°C for 96hours EIA-364-17C	
PHYSICAL	ľ		
Solderability	The test area shall be covered more than 95% of immersed area with flash solder	Solder Temperature: 245 $^{\circ}$ C $\pm$ 5 $^{\circ}$ C Immersion Period: 3 $\pm$ 0.5sec.	
Resistance to Soldering Heat	Without deformation of case or excessive loosen.     Electrical characteristics shall be satisfied	Place the connector on the P.C. Board, then immerse the solder pin up to the surface of the board in the solder bath at 260 °C ± 5 °C for 5 sec.(Included 245 °C ± 5 °C for 10 sec.)	

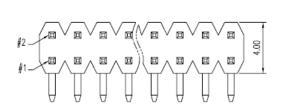
Figure 1

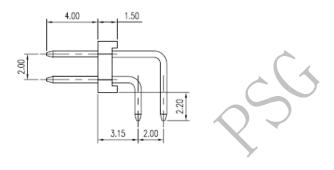
NOTE: Shall meet visual requirements, show no physical damages.

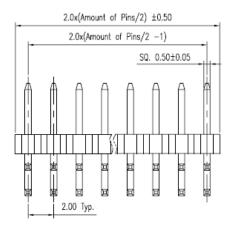


# Component Configuration and Dimensions

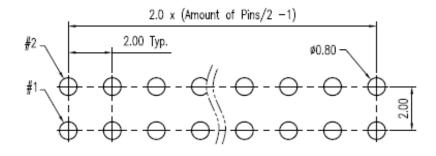
PT062500XXB1=> XX: Amount of Pins







# Pins assignment for PCB Layout



Recommended P.C.B. Layout
Layout Tolerance = ± 0.05 mm

Confidential
This is a proprietary information of PSG.
No reproduction / copying is allowed without permission.

www.psgtek.com



**Others** 

Note: The product specification only for standard product